Noor GCC Islamic Fund

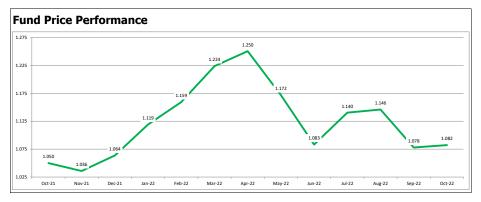


Date	31/10/2022			
NAV KWD	1.082			
Net Assets KWD	7,360,983			

Fund Objective

The Fund seeks long-term capital appreciation by investing primarily in GCC equities that comply with shariah board's guidlines.

Returns		
Month	Fund 0.40%	Benchmark 2.29%
Quarter to date	0.40%	2.29%
Year to date	1.74%	2.04%
3 Months	-5.10%	-3.62%
6 Months	-13.46%	-13.98%
Since inception	8.22%	0.86%

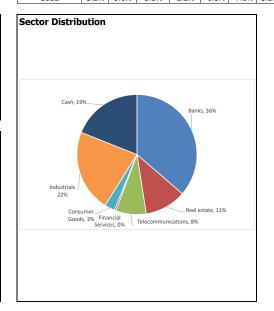


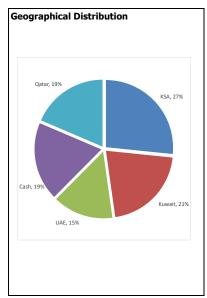
Fund Performance

Year	Jan	Feb	Mar	April	May	Jun	Jul	Aug	Sept	Oct	Nov	Dec	Annual
2007									1%	8%	-1%	8%	16.2%
2008	-3%	6%	-5%	5%	-3%	0.08%	-2%	-5%	-14%	-19%	-6%	-3%	-41.0%
2009	-5%	-2%	-1%	-0.26%	3%	-2%	4%	1%	4%	-5%	-5%	-0.36%	-7.8%
2010	-3%	4%	7%	0.38%	-8%	-2%	4%	-0.43%	4%	1%	1%	3%	11.8%
2011	-3%	-5%	2%	3%	-4%	-1%	-2%	-4%	2%	1%	-1%	1%	-10.2%
2012	-1%	3%	3%	-1%	-4%	-1%	3%	3%	0.4%	-1%	-0.07%	2.23%	6.6%
2013	0.2%	-1%	-1%	0.25%	4%	-8%	5%	-3%	2%	1%	1%	1%	2.1%
2014	2%	4%	3%	6%	3%	-8%	7%	5%	0.3%	-4%	-8%	-5%	4.1%
2015	0.9%	4.4%	-3.4%	8.6%	-2.4%	-1.6%	0.2%	-10.3%	-0.6%	-0.7%	-2.2%	-2.6%	-10.3%
2016	-8.6%	4.1%	4.7%	3.3%	-2.8%	1.1%	1.4%	0.6%	-2.4%	0.5%	4.6%	3.3%	9.2%
2017	3.3%	-0.1%	-0.5%	-0.4%	-0.4%	-0.1%	1.4%	0.6%	-0.6%	-1.76%	-3.17%	2.78%	1.0%
2018	3.3%	-1.5%	2.2%	2.0%	-0.4%	1.6%	3.7%	-1.3%	-0.5%	1.6%	-1.4%	0.1%	9.6%
2019	2.5%	1.1%	2.1%	3.2%	-2.8%	1.9%	2.3%	-5.0%	-1.0%	-1.2%	0.8%	2.5%	6.1%
2020	0.2%	-5.0%	-11.9%	6.6%	1.6%	1.7%	-0.1%	4.5%	2.2%	-0.5%	4.8%	0.6%	3.2%
2021	2.5%	1.4%	5.7%	3.4%	0.7%	1.7%	0.4%	2.5%	1.1%	1.9%	-1.3%	2.7%	24.7%
2022	5.2%	3.6%	5.5%	2.2%	-6.3%	-7.6%	5.3%	0.5%	-5.9%	0.4%			1.7%

Top 5 holdings 1- Kuwait Finance House 2- Al Rajhi Bank 3- Industries Qatar 4- Etisalat 5- Qatar Islamic Bank

Fund Fees per Unit (Based on number of units as	KWD of October 2022)
Management Fees	0.0143862
Audit Fees	0.0002265
Shareia Advisory Fees	0.00009183
Custody Fees	0.00059942
Investment controller Fees	0.00059942
Registrar Fees	0.0001592





Fund details

Initial Investment	1,000	Asset Type	Equity		
Subsequent Investment	1,000	Geographic Focus	GCC		
Subscription & Redemption	Monthly	Fund Manager	Noor Finanical Investment Co.		
Initial Charge	2.0%	Benchmark	S&P GCC shariah Capped Index		
Management Fee	1.50% p.a.	bencimark	3&F GCC sharian Capped Index		
Custodian Fee	0.125% p.a	Launch Date	Aug 2007		
Performance Fee	15% over 15% during financial year	Structure	Open-Ended		
Redemption Commission	0.5% from Net Asset Value of each unit				
Shariah Advisory Board	Al-Mashoora & Al Rayah Islamic Consulting Company	Number of Units	6,802,098		

Past performance is not a guide to future returns. All the information contained in this document is believed to be reliable but may be inaccurate or incomplete. A full explanation of the characteristics of the investment is given in the prospectus. Any opinions stated are honestly held but are not guaranteed. The document is meant for financial promotion and does not provide you with all the facts you need to make an informed decision about investing and hence is not intended to constitute investment advice. The information provided should not be considered as a recommendation or solicitation to purchase, sell or hold these securities. It should also not be assumed that any investment in these securities was or will be, profitable.

In case any complaint please call complaints unit on (965) 24645730 –97211246 or send an email to complaints@noorinvestment.com or visit us on our address.