Noor GCC Islamic Fund

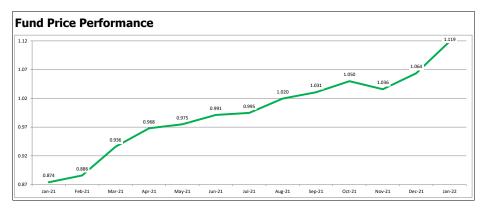


Date	31/01/2022		
NAV KWD	1.119		
Net Assets KWD	7,662,781		

Fund Objective

The Fund seeks long-term capital appreciation by investing primarily in GCC equities that comply with shariah board's guidlines.

Returns		
Month	Fund 5.21%	Benchmark 5.60%
Quarter to date	5.21%	5.60%
Year to date	5.21%	5.60%
3 Months	6.59%	6.06%
6 Months	12.50%	12.49%
Since inception	11.91%	4.37%

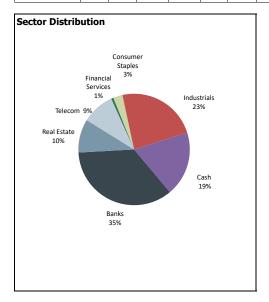


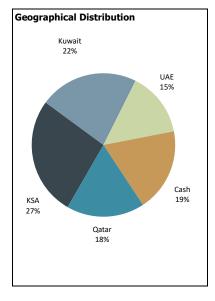
Fund Performance

Year	Jan	Feb	Mar	April	May	Jun	Jul	Aug	Sept	Oct	Nov	Dec	Annual
2007									1%	8%	-1%	8%	16.2%
2008	-3%	6%	-5%	5%	-3%	0.08%	-2%	-5%	-14%	-19%	-6%	-3%	-41.0%
2009	-5%	-2%	-1%	-0.26%	3%	-2%	4%	1%	4%	-5%	-5%	-0.36%	-7.8%
2010	-3%	4%	7%	0.38%	-8%	-2%	4%	-0.43%	4%	1%	1%	3%	11.8%
2011	-3%	-5%	2%	3%	-4%	-1%	-2%	-4%	2%	1%	-1%	1%	-10.2%
2012	-1%	3%	3%	-1%	-4%	-1%	3%	3%	0.4%	-1%	-0.07%	2.23%	6.6%
2013	0.2%	-1%	-1%	0.25%	4%	-8%	5%	-3%	2%	1%	1%	1%	2.1%
2014	2%	4%	3%	6%	3%	-8%	7%	5%	0.3%	-4%	-8%	-5%	4.1%
2015	0.9%	4.4%	-3.4%	8.6%	-2.4%	-1.6%	0.2%	-10.3%	-0.6%	-0.7%	-2.2%	-2.6%	-10.3%
2016	-8.6%	4.1%	4.7%	3.3%	-2.8%	1.1%	1.4%	0.6%	-2.4%	0.5%	4.6%	3.3%	9.2%
2017	3.3%	-0.1%	-0.5%	-0.4%	-0.4%	-0.1%	1.4%	0.6%	-0.6%	-1.76%	-3.17%	2.78%	1.0%
2018	3.3%	-1.5%	2.2%	2.0%	-0.4%	1.6%	3.7%	-1.3%	-0.5%	1.6%	-1.4%	0.1%	9.6%
2019	2.5%	1.1%	2.1%	3.2%	-2.8%	1.9%	2.3%	-5.0%	-1.0%	-1.2%	0.8%	2.5%	6.1%
2020	0.2%	-5.0%	-11.9%	6.6%	1.6%	1.7%	-0.1%	4.5%	2.2%	-0.5%	4.8%	0.6%	3.2%
2021	2.5%	1.4%	5.7%	3.4%	0.7%	1.7%	0.4%	2.5%	1.1%	1.9%	-1.3%	2.7%	24.7%
2022	5.2%												5.2%

1 op 5 nolaings
1- Kuwait Finance House
2- Al Rajhi Bank
3- Etisalat
4- Industries Qatar
5- SABIC

Fund Fees per Unit	KWD				
(Based on number of units as of Jan 2022)					
Management Fees	0.0014277				
Audit Fees	0.0000229				
Shareia Advisory Fees	0.0000093				
Custody Fees	0.0000595				
Investment controller Fees	0.0000595				
Registrar Fees	0.00001613				





Fund details

F 1. . 1.11

Initial Investment	1,000	Asset Type	Equity	
Subsequent Investment	1,000	Geographic Focus	GCC	
Subscription & Redemption	Monthly	Fund Manager	Noor Finanical Investment Co.	
Initial Charge	2.0%	Benchmark	S&P GCC shariah Capped Index	
Management Fee	1.50% p.a.	Denemiark	3&F GCC sharian capped index	
Custodian Fee	0.125% p.a	Launch Date	Aug 2007	
Performance Fee	15% over 15% during financial year	Structure	Open-Ended	
Redemption Commission	0.5% from Net Asset Value of each unit			
Shariah Advisory Board	Al-Mashoora & Al Rayah Islamic Consulting Company	Number of Units	6,847,098	

Past performance is not a guide to future returns. All the information contained in this document is believed to be reliable but may be inaccurate or incomplete. A full explanation of the characteristics of the investment is given in the prospectus. Any opinions stated are honestly held but are not guaranteed. The document is meant for financial promotion and does not provide you with all the facts you need to make an informed decision about investing and hence is not intended to constitute investment advice. The information provided should not be considered as a recommendation or solicitation to purchase, sell or hold these securities. It should also not be assumed that any investment in these securities was or will be, profitable.

In case any complaint please call complaints unit on (965) 24645730 –97211246 or send an email to complaints@noorinvestment.com or visit us on our address.