Noor GCC Islamic Fund



Date	28/02/2023				
NAV KWD	1 000				

NAV KWD	1.000
Net Assets KWD	6,796,026

Fund Objective

The Fund seeks long-term capital appreciation by investing primarily in GCC equities that comply with shariah board's guidlines.

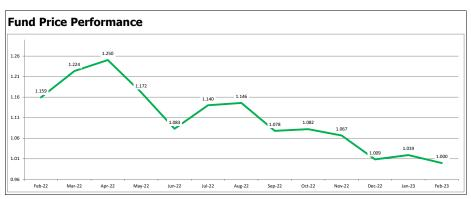
Returns				
Month	Fund -1.91%	Benchmark -2.95%		
Quarter to date	-0.89%	0.52%		
Year to date	-0.89%	0.52%		
3 Months	-6.29%	-5.20%		
6 Months	-12.77%	-11.48%		
Since inception	-0.05%	-6.50%		

Noor GCC Islamic Fund has distributed cash dividends of 20 flis per unit for the financial year ending DEC 2021 to its unit holders ,record date 28 APR 2022. The dividend distribution has been reflected on the funds YTD performance on the fact sheet of DEC 2022.

Top 5 holdings

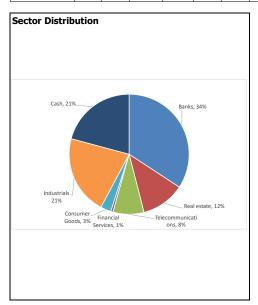
- 1- Kuwait Finance House
- 2- Al Rajhi Bank
- 3- Industries Qatar
- 4- Etisalat
- 5- SABIC

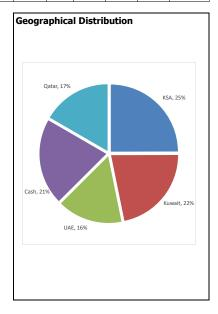
Fund Fees per Unit	KWD								
(Based on number of units as of Feb 2023)									
Management Fees	0.0024520								
Audit Fees	0.0000440								
Shareia Advisory Fees	0.00001783								
Custody Fees	0.00010217								
Investment controller Fees	0.00010217								
Registrar Fees	0.0000309								



Fund Performance

Year	Jan	Feb	Mar	April	May	Jun	Jul	Aug	Sept	Oct	Nov	Dec	Annual
2007									1%	8%	-1%	8%	16.2%
2008	-3%	6%	-5%	5%	-3%	0.08%	-2%	-5%	-14%	-19%	-6%	-3%	-41.0%
2009	-5%	-2%	-1%	-0.26%	3%	-2%	4%	1%	4%	-5%	-5%	-0.36%	-7.8%
2010	-3%	4%	7%	0.38%	-8%	-2%	4%	-0.43%	4%	1%	1%	3%	11.8%
2011	-3%	-5%	2%	3%	-4%	-1%	-2%	-4%	2%	1%	-1%	1%	-10.2%
2012	-1%	3%	3%	-1%	-4%	-1%	3%	3%	0.4%	-1%	-0.07%	2.23%	6.6%
2013	0.2%	-1%	-1%	0.25%	4%	-8%	5%	-3%	2%	1%	1%	1%	2.1%
2014	2%	4%	3%	6%	3%	-8%	7%	5%	0.3%	-4%	-8%	-5%	4.1%
2015	0.9%	4.4%	-3.4%	8.6%	-2.4%	-1.6%	0.2%	-10.3%	-0.6%	-0.7%	-2.2%	-2.6%	-10.3%
2016	-8.6%	4.1%	4.7%	3.3%	-2.8%	1.1%	1.4%	0.6%	-2.4%	0.5%	4.6%	3.3%	9.2%
2017	3.3%	-0.1%	-0.5%	-0.4%	-0.4%	-0.1%	1.4%	0.6%	-0.6%	-1.76%	-3.17%	2.78%	1.0%
2018	3.3%	-1.5%	2.2%	2.0%	-0.4%	1.6%	3.7%	-1.3%	-0.5%	1.6%	-1.4%	0.1%	9.6%
2019	2.5%	1.1%	2.1%	3.2%	-2.8%	1.9%	2.3%	-5.0%	-1.0%	-1.2%	0.8%	2.5%	6.1%
2020	0.2%	-5.0%	-11.9%	6.6%	1.6%	1.7%	-0.1%	4.5%	2.2%	-0.5%	4.8%	0.6%	3.2%
2021	2.5%	1.4%	5.7%	3.4%	0.7%	1.7%	0.4%	2.5%	1.1%	1.9%	-1.3%	2.7%	24.7%
2022	5.2%	3.6%	5.5%	3.8%	-6.3%	-7.6%	5.3%	0.5%	-5.9%	0.4%	-1.4%	-5.5%	-3.67%
2023	1.0%	-1.9%											-0.89%





Fund details

Initial Investment 1,000 Asset Type Equity Subsequent Investment 1,000 **Geographic Focus** GCC Subscription & Redemption Monthly Fund Manager Noor Finanical Investment Co. **Initial Charge** 2.0% Benchmark S&P GCC shariah Capped Index 1.50% p.a. Management Fee Custodian Fee 0.125% p.a Launch Date Aug 2007 15% over 15% during financial year Open-Ended Performance Fee Structure Redemption Commission 0.5% from Net Asset Value of each unit **Shariah Advisory Board** Al-Mashoora & Al Rayah Islamic Consulting Company Number of Units 6,799,098

Past performance is not a guide to future returns. All the information contained in this document is believed to be reliable but may be inaccurate or incomplete. A full explanation of the characteristics of the investment is given in the prospectus. Any opinions stated are honestly held but are not guaranteed. The document is meant for financial promotion and does not provide you with all the facts you need to make an informed decision about investing and hence is not intended to constitute investment advice. The information provided should not be considered as a recommendation or solicitation to purchase, sell or hold these securities. It should also not be assumed that any investment in these securities was or will be, profitable.

In case any complaint please call complaints unit on (965) 24645730 –97211246 or send an email to complaints@noorinvestment.com or visit us on our address.

Tel: +965 181 80 80 Email: funds@noorinvestment.com Web: www.noorinvestment.com